

List of contents

| 1.Safety instructions | 3 |
|---------------------------------|---|
| 2. Technical specifications | 3 |
| 3.Assembly instructions | 4 |
| 4. Disposal instruction | 5 |
| 4.1 Disposal of the packaging | 5 |
| 4.2 Disposal of waste equipment | _ |

Please read and save these instructions. Read through this user's manual carefully before using this product. Protect yourself and others by observing all safety information, warnings and cautions. Failure to comply with instructions could result in personal injury and/or damage to product or property. Please retain instructions for future reference.

1. Safety instructions

General safety instructions

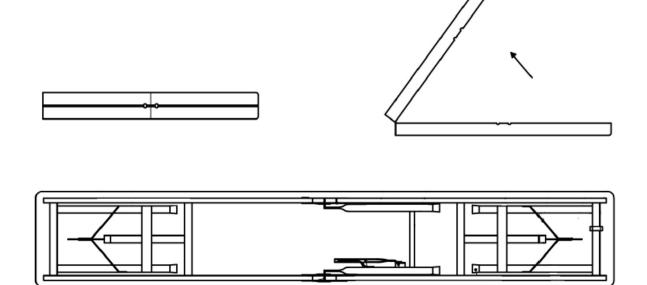
- Please read the following instructions carefully before using the article.
- Please keep these operating instructions.
- No liability is assumed for damage caused by improper use or non-observance of these safety instructions.
- Only place the bench on flat surfaces and use them only as intended for the intended application area.
- Do not jump on the bench. In case of improper use there is a risk of breakage of the bench and therefore risk of injury.
- Be careful when drawing up the bench, especially when the legs are pulled out.
- Please do not expose to rain.
- Not suitable for children under 6 years of age.
- Use only under direct supervision of adults.
- Store in a dry, well ventilated and cool place.

2. Technical specifications

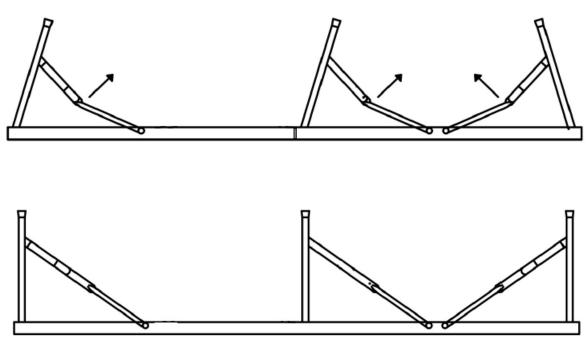
| Model | AR-HE-BBX2R |
|------------------------|---|
| Dimensions (L x W x H) | 71.26 x 11.81 x 16.93 in (181 x 30 x 43 cm) |
| Max. Capacity | 331 lbs (150 kg) |
| Dimensions foldable | 35.63 x 11.81 x 3.15 in (90.5 x 30 x 8 cm) |
| Dimensions feet | 8.67 x 0.0394 in (220 x 1 mm) |
| Material feet | Powder-coated metal |
| Material bench | Plastic |
| Thickness bench | 1.58 in (4 cm) |
| Net weight | 22 lbs (10 kg) |
| Colour | black |

3. Assembly instructions

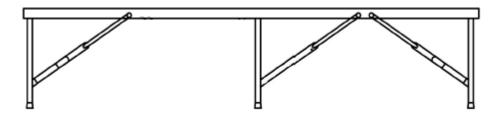
• Remove the ale-benches from the packaging. These are delivered folded up, so please place them face down on a clean, soft surface (such as a blanket and/or rug). Open the folded alebench (see pictures).



• Then pull the bench legs vertically up to the stop.



• Turn the bench now. Make sure that the bench is on a solid base.



4. Disposal instruction

4.1 Disposal of the packaging

• Please make reference to the guidelines and standards for appropriate disposal of the packaging valid in your region. In part, the package may consist of plastic bags - watch this respect, with special care to ensure that this is not out of the reach of children. There is a risk of suffocation!

4.2 Disposal of waste equipment

- Equipment must be disposed of in accordance with the rules and regulations of the local waste disposal.
- At the end of the long life of your article, please dispose of the valuable raw materials for proper disposal so that proper recycling can take place. If you are not sure how to proceed, the local waste disposal companies or recycling centers are happy to help.

Our customer service number: +49 (0) 931-45232700

Canbolat Vertriebs GmbH • Gneisenaustraße 10-11 • 97074 Würzburg

Imprint

Name of the product: 2x Ale-bench pliable rattan Model Nr.: AR-HE-BBX2R Art. Nr.: 4260627423873

If this product is modified without our consent, it loses the right to any warranty.

Date/Manufacturer Signature/Location:

Würzburg, 03.04.2020

Identification of the signatory: Korhan Canbolat, head of the company

Authorised representative for the technical documentation: Korhan Canbolat

Office address: Canbolat Vertriebs GmbH Gneisenaustraße 10-11 D-97074 Würzburg

Return address can be found in the imprint: https://www.arebos.de/impressum/

VAT identification number: DE 263752326 Court of the Commercial Register is Würzburg, HRB 10082 WEEE Reg.-No. DE 61617071